## MEMS-Based Frequency-Tunable Reflect-Line Phase Shifter

Fabrizio CONGEDO<sup>1</sup>, Giuseppina MONTI<sup>1</sup>, Luciano TARRICONE<sup>1</sup>, Paola FARINELLI<sup>2</sup>, Roberto SORRENTINO<sup>2</sup>, Jacopo IANNACCI<sup>3</sup>, Viviana MULLONI<sup>3</sup>, Benno MARGESIN<sup>3</sup>

<sup>1</sup>University of Salento, Dept. Innovation Engineering, Via Monteroni, 73100, Lecce, Italy <sup>2</sup>University of Perugia, Dept. of Electronic and Information Engineering, Via G. Duranti, 93 - I-06125 Perugia, Italy

<sup>3</sup>FBK-irst, MEMS Research Unit, Via Sommarive 18, 38050 Povo, Trento, Italy

**Abstract**. This paper presents a reflect-line phase shifter with a frequency reconfigurable behaviour. The proposed design approach uses Metal-Insulator-Metal (MIM) capacitors as loads of a branch-line coupler. The reconfigurability is obtained by means of RF-MEMS switches. Results referring to a 90° differential phase shifter able to work at two different frequencies (7.7 GHz and 9.76 GHz) are reported and discussed. It will be shown that the use of RF-MEMS switches combined with MIM capacitors results in compact dimensions and good performance in terms of bandwidth, thus demonstrating that the proposed approach is an optimum candidate for designing frequency reconfigurable phase shifters.

## 1. Introduction

Microwave Phase Shifters (PSs) are key elements of modern telecommunication systems [1], [2]. On the other hand, devices with a frequency reconfigurable behaviour are desirable. Accordingly, in this paper we present a reflection-type differential PS whose operating frequency can be tuned by means of RF-MEMS switches. The architecture of the proposed device is illustrated in Fig. 1: it consists of a 3-dB Branch Line Coupler (BLC) terminated with MIM-capacitors [3], [4]. Both the BLC and the MIM loads have been designed with a frequency reconfigurable behaviour.

In the literature, several approaches are available for designing BLCs with a reconfigurable frequency response [5]-[7]; among these, in [7] the electrical length of the BLC arms is modified by means of four varactor diodes. In this paper, in order to tune the BLC working frequency, MEMS switches in series with MIM capacitors are used instead of varactors (see Fig. 2a). Similarly, each

load of the BLC coupled ports consists of a MIM capacitor selected by means of MEMS switches. Fig. 1 shows the schematic corresponding to the application of the proposed approach in order to design a differential PS with two possible operating frequencies; it can be observed that eight MIM capacitors, each one selected by a series MEMS switch, have been used. Similarly, N possible operating frequencies can be obtained by using 6-N 4 MIM capacitors and the same number of series MEMS switches.

## 2. Simulated Risults

As an example of application of the proposed approach, we design a PS able to exhibit a 90° differential phase shift at two different frequencies: 9.76 GHz and 7.33 GHz. Referring to Fig. 1, we first optimized the MIM capacitances from  $C_1$  to  $C_4$  in order to ensure the BLC frequency reconfigurability; consequently, we optimized the MIM capacitances from  $C_5$  to  $C_8$  in order to ensure the 90° Differential Phase Shift (DPS). More in detail,  $C_5$  and  $C_7$  determine the DPS at 9.76 GHz, whereas C6 and C8 determine the DPS at 7.33 GHz.

The schematic obtained this way has been implemented in coplanar waveguide technology on a 525  $\mu$ m high-resistivity Silicon substrate within the 8-masks MEMS realization process available at FBK laboratories [8]. The corresponding layout is illustrated in Fig. 2a; the insert shows the dimensions of the series MEMS switches which have been designed according to the process described in [8]. Table 1 summarizes the switch configurations at the two operating frequencies. The layouts corresponding to these configurations have been analysed by means of full-wave simulations; results obtained this way are given in Figs. 3-4.

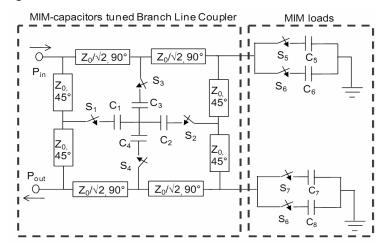
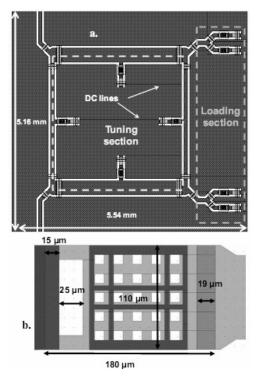


Fig. 1. Schematic representation of the proposed frequency reconfigurable PS.



**Fig. 2.** Layout of the proposed frequency tunable PS (a.). MEMS switch layout and dimensions (b.).

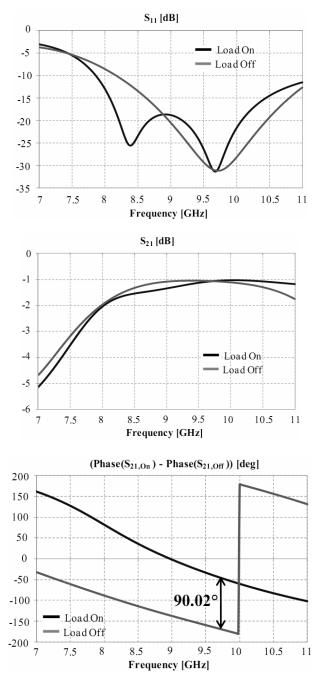
It is evident that good performance have been obtained at both working frequencies.

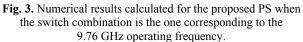
The calculated differential phase shift is  $90.024^{\circ}$  at 9.76 GHz (relative phase error equal to 0.03%) and  $89.716^{\circ}$  at 7.33 GHz (relative phase error equal to 0.3%). Furthermore, from Fig. 2a it can be noticed that the proposed device occupies a very compact area ( $5.54 \times 5.16 \text{ mm}^2$ ).

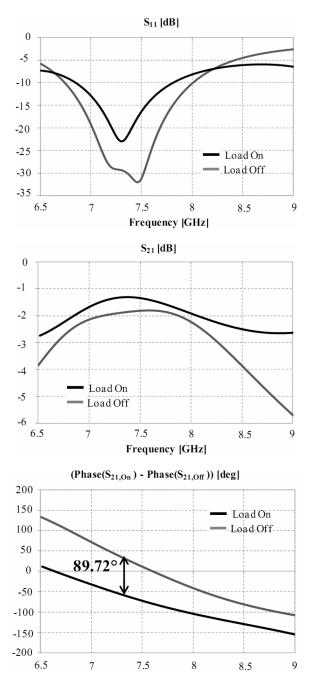
Switch	Frequency	
	9.76 [GHz]	7.33 [Ghz]
$S_1$	Off	On
$S_2$	Off	On
$S_3$	Off	On
$S_4$	Off	On
$S_5$	On/Off	Off
$S_6$	Off	On/Off
$S_7$	On/Off	Off
$S_8$	Off	On/Off

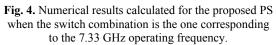
**Table 1.** Combination of the switch configurations

 Corresponding to the two working frequencies.









Acknowledgement. This work was supported by OPTEL (Consorzio Nazionale di Ricerca per le Tecnologie Optoelettroniche dell'InP) in the framework of the MUR funded project "Tecnologie Abilitanti di nuova generazione per Sistemi di trasmissione e ricezione a Microonde".

## References

- [1] S. KOUL and B. BHAT, *Microwave and Millimeter Wave Phase Shifters*, Norwood, MA: Artech, 1991.
- [2] G.M. REBEIZ, RF MEMS Theory, Design, and Technology, New York: Wiley, 2003.
- [3] M.H. KORI and S. MAHAPATRA, Switched reflection phase shifter, Electronics Letters, 22(10), pp. 550–551, May 1986.
- [4] C.-S. LIN, S.-F. CHANG and W.-C. HSIAO, A full-360° reflection-type phase shifter with constant insertion loss," IEEE Microwave and Wireless Components Letters, 18(2), pp. 106– 108, Feb. 2008.
- [5] Chul-Soo KIM, Jun-Seok PARK, Dal AHN and Jae-Bong LIM, Variable directional coupler with LC resonator, Electronics Letters, 36(18), pp. 1557–1559, August 2000.
- [6] D. DRASKOVIC and D. BUDIMIR, An optically reconfigurable dual-band branch-line coupler with artificial transmission lines, in Proc. of IEEE Antennas and Propagation Society International Symposium, San Diego, CA, pp. 1–4, 5-11 July 2008.
- [7] E.A. FARDIN, K. GHORBANI and A.S. HOLLAND, *A varactor tuned branch-line hybrid coupler*, in Proc. of APMC2005, 4-7 Dec. 2005.
- [8] A. OCERA, P. FARINELLI, F. CHERUBINI, P. MEZZANOTTE, R. SORRENTINO, B. MARGESIN, F. GIACOMOZZI, A MEMS reconfigurable power divider on high resistivity silicon substrate, in Proc. of the IEEE MTT-S International Microwave Symposium, Honolulu, pp. 501–504, 3-8 June 2007.